

1st May, 2024

To, BSE Limited PJ Towes, Dalal Street Mumbai – 400 001 Scrip Code: 526521 To,

National Stock Exchange of India Limited Exchange Plaza, Bandra - Kurla Complex, Bandra (E), Mumbai – 400 051. NSE Symbol: SANGHIIND

Sub: Investor Presentation under Regulation 30 of SEBI (Listing Obligations and Disclosure Requirements) Regulations 2015.

Dear Sir / Madam,

In continuation to our letter dated 20th April, 2024 regarding Analyst / Institutional Investor call scheduled on 2nd May, 2024 we are enclosing herewith Presentation titled 'Operational and Financial Highlights' for the quarter and year ended on 31st March, 2024.

The above information shall also be made available on the Company's website at www.sanghicement.com.

Kindly take the above on your records.

Thanking you,

Yours faithfully, For Sanghi Industries Limited

Anil Agrawal Company Secretary Membership No.: A14063

Encl.: As above.

Registered Office

Corporate Office

Sanghi Industries Limited Sanghinagar – 501511 R.R. District, Telangana, India Ph: 08415-242217 www.sanghicement.com Adani Corporate House Shantigram, S. G. Highway Khodiyar, Ahmedabad – 382421 Gujarat, India Ph +91 79-2656 5555

CIN: L18209TG1985PLC005581



Operational & Financial Highlights

For the Quarter Ended March 31, 2024





Performance at a glance FY24

Ambuja Cement consolidated

Lifetime highest Annualised PAT for both Ambuja & ACC





Performance at a glance Q4 FY24

Ambuja Cement consolidated

Highest ever Clinker & Cement sales over last 20 qtrs. at 16.6 Mn T



Builders of Progress in India



Development

Well poised for Growth

79 MTPA capacity (11.4 MTPA added in last 18 months) On track to achieve 140 MTPA by 2028

- 20 MTPA under execution
- 41 MTPA at various stages

Cost Leadership

10% cost reduction during last 18 months, target to reach 3650 PMT by 2028

Market Leadership

Iconic brands with high Brand Equity



Operations

Asset Footprint

- Pan India asset footprint
- Advantage coastal movement & rail infrastructure

Supply Chain Excellence

• Leveraging rail, sea and BCT/GUs infrastructure for lower logistics cost

Sales & Marketing Excellence

- Highest % of trade sales within peers , catering to profitable IHB segment
- Premium cement @ 24% of Trade sales, amongst highest in the industry
- Digitization to help grow granular markets



Value Creation

Stakeholders

NIL Debt, growth capex to be met by operating cash flows / internal accruals

To retain warchest of 20,000 Cr received under warrants program for strategic opportunities

Societal

T

3.3 Million people benefit under community development projects

Environmental

- Ahead of Sustainable Development (SD) 2030 Plan
- Target 60% Green Power & 27% TSR by 2028
- Water positivity (11x) and circular economy (8x plastic negative) achieved





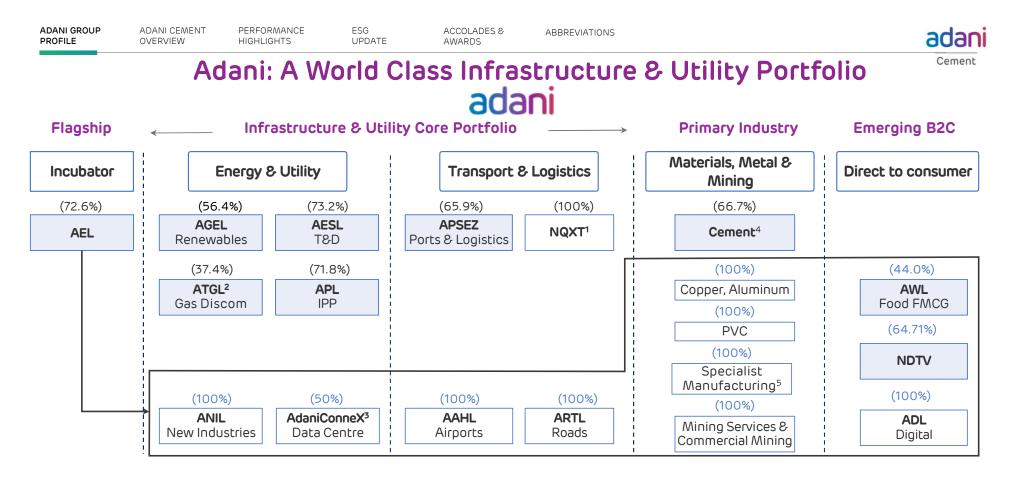


Contents









(%): Promoter equity stake in Adani Portfolio companies (%): AEL equity stake in its subsidiaries

A multi-decade story of high growth centered around infrastructure & utility core

1. NQXT: North Queensland Export Terminal | 2. ATGL: Adani Total Gas Ltd, JV with Total Energies | 3. Data center, JV with EdgeConnex, | 4. Adani Cement includes 66.74% stake in Ambuja Cements which in turn owns 50.05% in ACC Limited. Adani directly owns 6.64% stake in ACC Limited. Ambuja Cements Ltd. holds 60.44% stake in Sanghi Industries Ltd. 5. Includes the manufacturing of Defense and Aerospace Equipment | AEL: Adani drectry owns 6.54% stake in ACC Limited. Ambuja Cements Lto. holds 60.44% stake in Sanghi Industries Lto.] 5. Includes the manufacturing of Defense and Aerospace Equipment | AEL: Adani Enterprises Limited; APSE2: Adani Power Limited; AGEL: Adani Green Energy Limited; AAHL: Adani Airport Holdings Limited; ATL: Adani Roads Transport Limited; ANL: Adani New Industries Limited; AWL: Adani Wilmar Limited; ADL: Adani Power Divited Limited: ADL: Adani Villes Longe Limited; ATL: Adani Roads Transport Limited; ANL: Adani New Industries Limited; AUL: Adani Wilmar Limited; ADL: Adani Cement | ALL: Adani Power Divited Limited: ADL: Adani Villes Limited; ADL: Adani Vi Digital Limited; IPP: Independent Power Producer | NDTV: New Delhi Television Ltd | PVC: Polyvinyl Chloride I Promotors holding are as on 31st March, 2024.

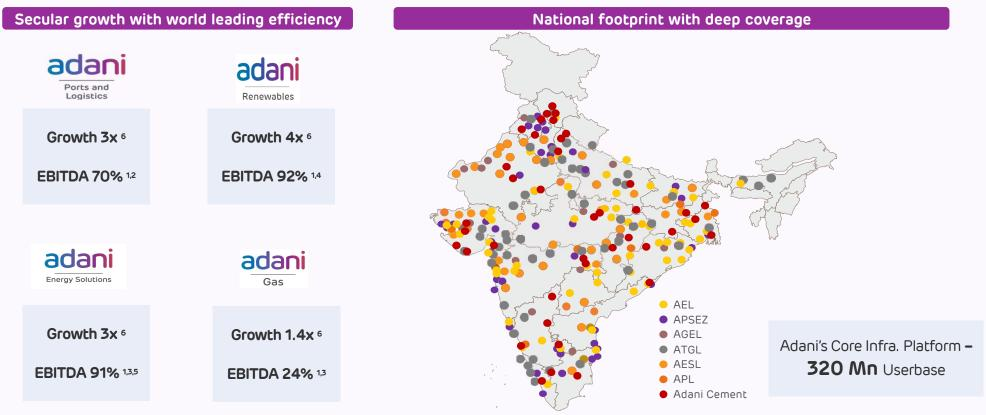


ADANI CEMENT OVERVIEW PERFORMANCE HIGHLIGHTS ESG UPDATE ABBREVIATIONS

Adani Portfolio: Decades long track record of industry best growth with national footprint

ACCOLADES &

AWARDS



Note: 1. Provisional Data for FY24 (FY 23A for APSE2) ; 2. Margin for indian ports business only, Excludes forex gains/losses; 3. EBITDA = PBT + Depreciation + Net Finance Costs – Other Income; 4. EBITDA Margin represents EBITDA earned from power supply 5. Operating EBITDA margin of transmission business only, does not include distribution business, 6. Growth pertains to expansion and development aligned with market growth. Growth of respective Adani portfolio company vs. Industry growth is as follows: **APSE2**'s cargo volume surged from 113 MMT to MMT 339(13%) between 2014 and 2023, outpacing the industry's growth from 972 MMT to 1433 MMT (4%). **AGEL**'s operational capacity expanded from 0.3 GW to 10.9 GW (57%) between 2016 and 2024, surpassing the industry's growth from 46 GW to 143.6 GW (15%). AESL's transmission length increased from 5,950 ckm to 20,509 ckm (14%) between 2016 and 2024, surpassing the industry's growth from 3,41,551 ckm to 4,85,544 ckm (4%). **ATGL** expanded its geographical areas from 6 to 50 (27%) between 2015 and 2024, outperforming the industry's growth from 62 to 307 (19%). PBT - Profit before tax, ATGL-Adani Total Gas Limited, AESL: Adani Enterprises Limited, APSE2: Adani Power Limited, AGEL: Adani Green Energy Limited I Growth represents the comparison with respective industry segment.





Ambuja Cement **ACC**

Note 1 Adani Environmental Resource Management Services Ltd. (additional company is being proposed) | 2 Based on provisional FY 24 data.

O&M: Operations & Maintenance, HVDC: High voltage, direct current, PSU: Public Sector Undertaking (Public Banks in India), GMTN: Global Medium-Term Notes SLB: Sustainability Linked Bonds, AEML: Adani Electricity Mumbai Ltd., AIMSL : Adani Infra Mgt Services Pvt Ltd, IG: Investment Grade, LC: Letter of Credit, DII: Domestic Institutional Investors, COP26: 2021 United Nations Climate Change Conference; AGEL: Adani Green Energy Ltd . ,NBFC: Non-Banking Financial Company I AIIL : Adani Infra India Limited





adani



PERFORMANCE HIGHLIGHTS

ACCOLADES & AWARDS

ESG

UPDATE

adani Cement

Advantage - Group Synergy



11

PERFORMANCE HIGHLIGHTS

AWARDS

ACCOLADES &

adani Cement

Infrastructure and Housing sectors to keep Cement Demand vibrant

Housing

- Govt. of India promotional scheme for rural housing to push demand
- Aspirational India (per capita GDP ~ USD 3000 by 2025)
 - Working age population of 1 Bn by 2030
 - Rising shift from rental to own house
 - Redevelopment across several cities

ESG

UPDATE

(Housing sale grew 63% in Q4 FY'24 YoY (area volume growth)

Infrastructure



- GOI's National Infrastructure Pipeline (NIP), decade of infrastructure, ~USD 4 Trillion investment expected
- Highways (~15000 km/year), Ports, Bullet Trains, Rail/Metro, Renewables
- New Economic Corridors across the country to boost cement demand
- Stronger Banking Industry a booster to Capex, GDP expected robust growth of 6-8% in long run

Commercial

- GOI's Make in India & PLI schemes attracting sizeable investments ~ • \$ 12 Bn in a year
- China Plus strategy driving manufacturing
 - Growth in commercial space to support demand
 - Net leasing of office space expected to grow by 10-15%
 - 47-52% growth expected in the Indian data center industry in fiscal 2023



PERFORMANCE HIGHLIGHTS

ACCOLADES & AWARDS



Indian Cement Industry – High growth expected

ESG

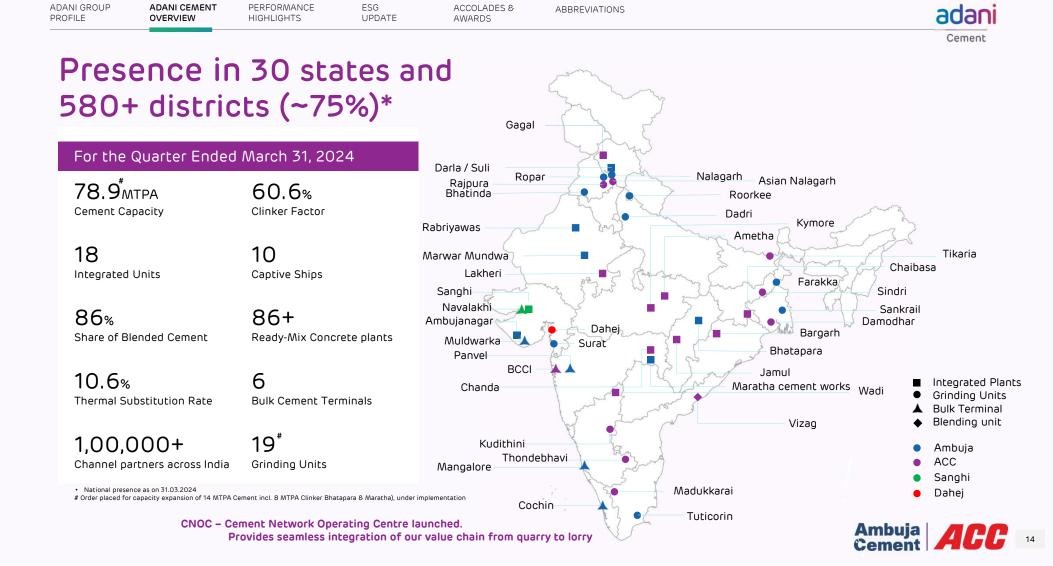
UPDATE

- 2nd largest producer of cement (550 Mn MT) 9% share of Global capacity (6,875 Mn MT)
- At 270 kg per Capita Cement consumption (world average of 520 kg), India is 1/2 of the global average, 1/6th of China.
- Next 5 years, GDP expected to grow at 6-7%. Cement demand expected to grow at a rate of 8-9% (1.2x), higher than capacity addition rate, expect better capacity utilization (Adani Cement at 90% of capacity utilization)
- CPI Inflation is showing a downward trend to $\sim 4.5\%$ in FY'25 vs 5.4% in FY'24, positive sign for higher disposable income
- Adani Cement current market share is 14%, target of 20% by FY'28
- Indian cement sector is fragmented and regional industry Adani Cement is a pan India player
- Cement sector has witnessed increased M&A activities leading to market consolidation
 - 200 Mn T capacity exchanged hands during last 10 year _
 - Last acquisition of Sanghi Industries, Asian Concretes and Cements Pvt Ltd & _ GU in Tuticorin successfully completed by Adani Cement



Supply Demand Demand growth @ CAGR of 8-9% Supply growth @ CAGR of 6-7%



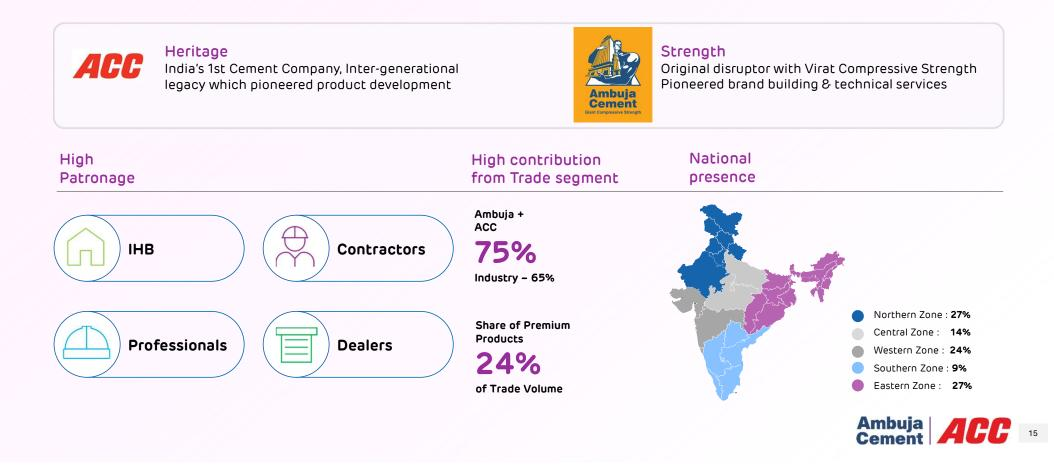


ADANI CEMENT OVERVIEW

PERFORMANCE HIGHLIGHTS ESG UPDATE ACCOLADES & AWARDS ABBREVIATIONS



Iconic brands with cumulative 120+ years history that shaped the industry





03 Performance Highlights

For the Quarter Ended March 31, 2024

ADANI CEMENT OVERVIEW

PERFORMANCE HIGHLIGHTS

ESG ACCOLADES & UPDATE AWARDS

ABBREVIATIONS



All Round Performance since acquisition of Ambuja & ACC

- Warrant program of entire Rs 20,000 Cr completed in April 2024
- Net worth all time high at Rs. 59,185* Cr and Cash & Cash equivalent all time high at Rs 24,338* Cr
- 79 MTPA capacity (11.4 MTPA added in last 18 months), on track to achieve 140 MTPA by 2028
 - 20 MTPA under execution (4 MTPA Clinkering & 4.8 MTPA GU expected to commence in Q4'25)
 - 41 MTPA at various stages (involves 9 Kilns and 17 GUs)
- Added 142 Mn MT new limestone reserves secured in Q4 FY'24, total reserves reaching 7.8 Bn MT at a premium < 3%
- ESG Program :
 - Green power expected to reach 31% share of total power requirement by FY'25 & 60% by FY'28 ٠
 - Water positive @ 11x (ahead of SDP 2030 target) ٠
 - Plastic negative @ 8x ٠
- Higher share of coal from captive mines and opportunity buy of imported pet coke will lead to lower fuel costs
- With new Sea logistics infrastructure and own BCFC rakes, logistics costs will further reduce
- Solution oriented sales, larger engagement of technical services and focused Brand promotions yielding results, **improving** volumes and margins

* including warrant money of Rs. 8,339 Cr received in April '24



ADANI CEMENT OVERVIEW

PERFORMANCE HIGHLIGHTS

ESG UPDATE ACCOLADES & AWARDS

ABBREVIATIONS



Ambuja Cement ACC 18

Tuticorin (GU) Newly acquired state of the art grinding unit which will help to penetrate South Tamilnadu and North Kerala markets

1.5 мтра Cement capacity PROFILE

ADANI CEMENT OVERVIEW

PERFORMANCE HIGHLIGHTS

ESG UPDATE ABBREVIATIONS



Cement

Financial results (for the Quarter)

Particulars	UoM	Ambuja Consolidated		Ambuja Standalone		ACC Standalone			Sanghi				
	00/	Mar 24	Dec 23	Mar 23	Mar 24	Dec 23	Mar 23	Mar 24	Dec 23	Mar 23	Mar 24	Dec 23	Mar 23
Revenue from Operation	₹ Cr	8,894*	8,129	7,966	4,780	4,440	4,256	5,398	4,918	4,791	285	374	226
EBITDA (Excl. Other Income)	₹ Cr	1,699	1,732	1,239	798	851	788	837	903	466	59	(23)	(11)
EBITDA (%)	%	19.1% [#]	21.3%	15.6%	16.7%	19.2%	18.5%	15.5%	18.4%	9.7%	20.7% [®]	(12%)	(5%)
EBITDA (PMT)	₹/Ton	1,026	1,225	877	837	1,043	975	802	1,015	552	758	(608)	(278)
Other Income	₹ Cr	233	194	284	177	108	174	122	84	117	3	1	1
PBT	₹ Cr	1,601	1,448	989	681	680	643	662	719	328	(19)	(201)	(105)
PAT	₹ Cr	1,526	1,090	763	532	514	502	749	527	237	(19)	(202)	(105)
EPS (diluted)	₹	4.79 ^{\$}	3.86	3.08	2.42	2.41	2.40	39.76	28.02	12.56	(1)	(8)	(4)

* Net of MSA sales for Ambuja consolidated. MSA Volumes of 4.08 MnT / Rs 1,569 Cr, for Mar'24 Quarter

Vs Dec'23 Lower Margin: Cost reduced by Rs 168/t which mitigated partly Industry wise lower price realization

\$ Dilution basis outstanding warrants

@ Vs Dec'23 Higher Margin: Mainly driven by higher capacity utilisation and reduction in cost of production



ADANI CEMENT OVERVIEW

PERFORMANCE HIGHLIGHTS

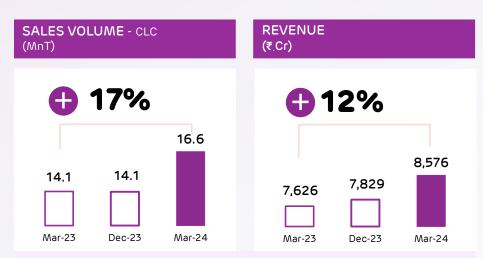
ACCOLADES & UPDATE AWARDS

ESG

ABBREVIATIONS

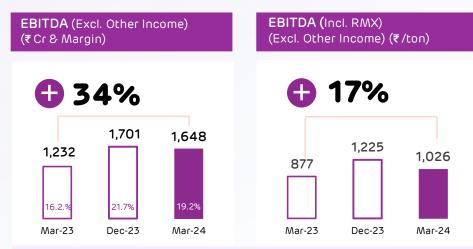
adani Cement

Ambuja Cement (Consolidated) Cement Business (% Change YoY)



Sales volume growth of 17% driven by

- Solution oriented sales, larger engagement of Technical services
- Strengthening of ground sales team
- Improved Brand Equity
- Market segmentation and focus on higher profitable markets
- Improved physical infrastructure & plant productivity
- Digitisation : effectiveness of sales analytics



Volume expansion, Cost reduction, Efficiency improvement initiatives and Synergies within cement business & with group businesses have contributed to profitability improvement

- EBITDA up by Rs 416 Cr by (34%)
- Margin expansion by 3 pp from 16.2% to 19.2%
- High share of premium products @ 24% of Trade sales volume contributing to higher EBITDA

EBITDA expansion continues – EBITDA sustained above Rs 1,000 PMT level in last two quarters (Dec'23 & Mar'24)



ADANI CEMENT OVERVIEW

PERFORMANCE HIGHLIGHTS

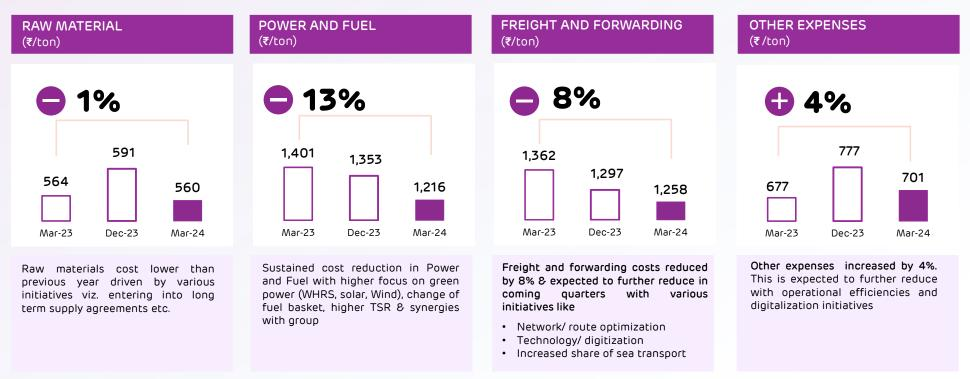
ESG

ABBREVIATIONS

adani

Cement

Ambuja Cement (Consolidated) Cement Business (% Change YoY)



Journey of Cost leadership continues.... Target total cost of Rs 3,650/t by FY'28, need additional reduction by Rs. 530/t



PERFORMANCE HIGHLIGHTS

ESG UPDATE

ACCOLADES & AWARDS

ABBREVIATIONS

adani Cement

Trade Sales amongst highest in the industry

	Mar'2	24 Q	Mar'2	Change	
Particulars	Volume (MnT)	%	Volume (MnT)	%	- Change (Volume)
Region wise cement sales volume					
North	4.3	27%	3.6	26%	21%
East	4.2	27%	3.7	27%	15%
South	1.5	9%	1.5	11%	0%
Central	2.2	14%	2.0	15%	7%
West	3.8	24%	3.1	22%	22%
Total	16.0	100%	13.9	100%	15%
Cement type					
OPC Cement	2.2	14%	1.1	8%	93%
Blended Cement	13.8	13.8 86% 12		92%	8%
Total	16.0	100%	13.9	100%	15%
Segment Type					
Trade sale	12.0	86%	11.0	86%	9%
Non-trade sale	1.9	14%	1.8	14%	3%
Total	13.8	100%	12.8	100%	8%
Premium Products	2.9	24.0%*	2.4	22.2*	1.8рр

* as % of trade sales

Rising trend of share of **Premium Products**



PERFORMANCE HIGHLIGHTS

ACCOLADES & AWARDS

ESG

UPDATE

ABBREVIATIONS



Capacity Utilization amongst highest in the industry

		Mar'24 Q		FY'24			
Regions	Capacity (MnT)	Production (MnT)	Utilisation %	Capacity (MnT)	Production (MnT)	Utilisation %	
North	5.1	4.4	85%	20.7	17.7	86%	
East	4.4	4.1	93%	17.6	15.2	86%	
South	2.4	1.9	79%	9.7	7.2	75%	
Central	1.8	1.8	102%	6.36	6.3	99%	
West	5.0	3.1	63%	15.7	10.5	66%	
Total	18.7	15.4	82%	70.1	56.9	81%	
Annualized Capacity				77.4			

Capacity utilization maintained above 75%

Ambuja Cement **ACC**²³

OVERVIEW

ADANI CEMENT

PERFORMANCE HIGHLIGHTS

ACCOLADES & UPDATE AWARDS

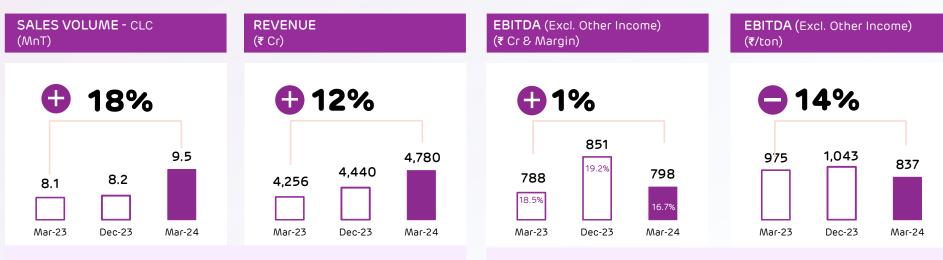
ESG

ABBREVIATIONS

adani

Cement

Ambuja Cement (Standalone) Cement Business (% Change YoY)



Sales volume growth of 18% driven by

- High acceptance of premium products (@ 13% of Trade sales volume)
- Strengthening of ground sales team to push volumes
- · Focused branding and promotion activities
- Network improvement through various initiatives/events
- ACTE: Personalized Technical services in Home building process contributed in volume growth

Consistent endeavor on cost reduction, efficiency improvements, volume expansion, synergies between cement business and Group, have contributed in profitability improvement

- EBITDA up by Rs 10 Cr by (1%)
- Vs Dec 23 lower realizations by Rs 380/T Cmt has resulted in lower EBITDA

Journey of business excellence continues....



OVERVIEW

ADANI CEMENT

PERFORMANCE HIGHLIGHTS

ABBREVIATIONS

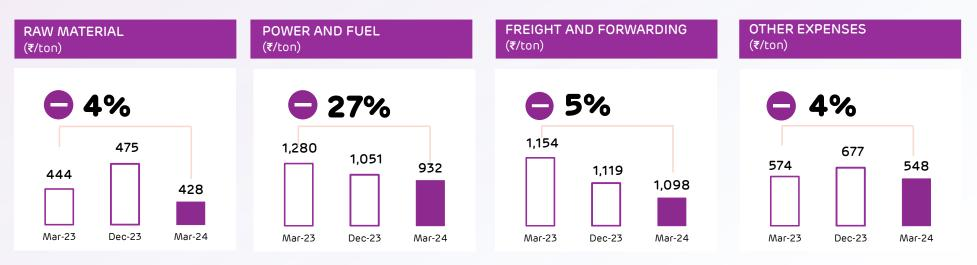
adani

Cement

Ambuja Cement (Standalone) Cement Business (% Change YoY)

ESG

UPDATE



- Long term tie ups made for key raw materials help us in assured supply with optimized costs, which will result in reduction in raw material costs.

- Green power share increased by 9.2 pp to 21.9%
- Fuel basket optimization resulted in 16% reduction in Kiln fuel cost

- Network & Route optimization along with digitization initiatives have resulted in reduction in freight & forwarding costs

Reduction in cost by Rs 110/t, Journey of Cost leadership continues....

Ambuja Cement ACC 25

ADANI CEMENT OVERVIEW

PERFORMANCE HIGHLIGHTS

ABBREVIATIONS

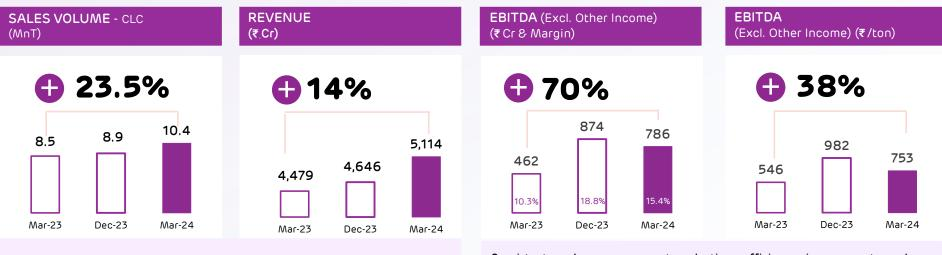
adani Cement

ACC (Consolidated) Cement Business (% Change YoY)

ESG

UPDATE

Highest ever Sales Volume and Revenue over last 20 gtrs.



Sales volume growth of 23.5% driven by

- High acceptance of premium products (@ 34% of Trade sales volume)
- Solution oriented sales, large engagement of technical resources
- Improvement in network through various initiatives/events
- Improved physical infrastructure
- Focused branding and promotion activities

cost reduction, efficiency improvements, volume Consistent endeavor on expansion, synergies between cement business and Group, have contributed in profitability improvement

- EBITDA up by Rs 324 Cr by (70%)
- Margin expansion by 5.1 pp from 10.3% to 15.4%
- EBITDA PMT has improved 38% from Rs. 546 last year to now Rs. 753 PMT
- Vs Dec 23 lower realizations by Rs 290/T Cmt has resulted in lower EBITDA

Journey of business excellence continues....



ABBREVIATIONS

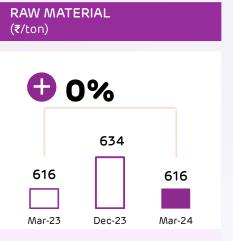
(₹/ton)

adani Cement

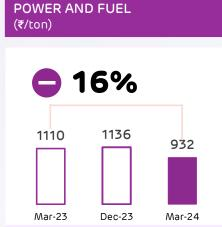
ACC (Consolidated) Cement Business (% Change YoY)

ESG

UPDATE

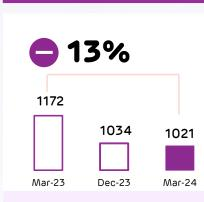


Long term tie ups made for key raw materials will help us in assured supply with optimized costs which will result in further reduction in raw material costs. IF FUTURE PERIODS



Power and Fuel costs have reduced by 16% (Rs 178/t) of cement

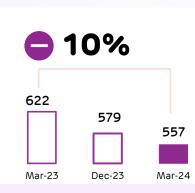
- WHRS power mix has gone up by 1 pp to 8.2%
- Source and mix optimization resulting in lower Kiln fuel cost from Rs 2.35 to Rs 1.91 / 000 kCal
- Maximization alternative fuel consumption
- Synergies with group companies



FREIGHT AND FORWARDING

Freight and forwarding costs reduced by 13% & It's expected to reduce further in coming quarters with various initiatives like

- Renegotiation & Reverse bidding for freight
- Depo network remapping for rationalization of secondary freight
- Digitization: Implementation of GPS for tracking of trucks movements,



OTHER EXPENSES


(₹/ton)

Other expenses reduced by 10% mainly due to

- Unified business model
- Third party services Contract renegotiations
- System based control mechanism for restricting cost increase to minimum level







ADANI CEMENT OVERVIEW

PERFORMANCE HIGHLIGHTS

ESG UPDATE

ACCOLADES & AWARDS

ABBREVIATIONS

adani Cement

Roadmap to 140 MTPA by 2028, @ 79 at present, 100 by 2026

Expansion Project	Capacity Clinker	y(MTPA) Cement	Expected timelines for completion	Status Update	
Bathinda	-	1.2	Q2 FY'26	- Land available, EC applied, expected Jul' 24	
Bhatapara Line 3 (CU)	4.0	-	Q4 FY'25	-Civil work 67 % completed, Overall project 30 % completed Receipt of major equipment commenced	
Maratha Line 2 (CU)	4.0	-	Q2 FY'26	- EPC contract awarded Project activities started	Out of the total capex, Greenfield projects - 55
Sankrail (GU)	-	2.4	Q3 FY'25	 EPC contract awarded 90% of pilling work & 52 % Civil work has been completed. Overall project 27 % completed. 	Brownfield projects - 4
Marwar (GU)	-	2.4	Q2 FY'26	 EC recd. LOI Issued, EPC contract to be awarded by May'24 Pre project activities started 	In addition, Board has also approved
Farakka (GU)	-	4.8	Q3 FY'25 (Phase I)	 Phase I, 2.4 MTPA and balance will be taken as Phase II EPC contract awarded, 87% of pilling work & 40 % Civil work has been completed. Overall project 27 % completed. 	 2.25 MTPA Clinker Unit in Mundra (Calcium Hydroxic 17 Cement Grinding Units (2.4 MTPA) each identified locations (Land acquisitions and statutory approvals
Sindri (GU)	-	1.6	Q4 FY'25	- EPC contract awarded - Project activities started	projects are under progress) Capacity Details:
Salai Banwa (GU)	-	2.4	Q1 FY'26	- EPC contract awarded - Project activities started	
Mundra (GU)	-	4.8	Q3 FY'26 (1st Line) Q1 FY'27 (2nd Line)	- CTE / EC approvals expected by May'24 - LOI Issued - Pre Project activity under progress	Existing Capacity Projects under execution Addl. Projects at various stages
Total	8.0	19.6			Total Capacity

Standardisez Grinding Unit of 2.4 MTPA for one mill (~7,200 TPD) (PPC basis) Standardized Clinkering Unit of 4 MPTA for one Kiln (~12,000 TPD)

PERFORMANCE HIGHLIGHTS

ACCOLADES & UPDATE AWARDS

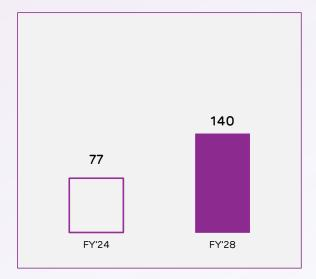
ABBREVIATIONS



Adani Cement – Capacity Enhancement Enablers

ESG

Cement Capacity (Mn T)



- 1. Land: land already in possession/ available with group / in advance stages of acquisition
- 2. Limestone: Cumulative ~8000 Mn MT limestone reserve in possession at NIL to nominal premium
- 3. Raw Material: 40 % of Fly Ash requirement under long term arrangement (will increase to 50%+ by 2028)
- 4. Enterprise Risk Management: better enterprise risk management, 65% of total cost of cement has synergies with group or where Group is market leader
- 5. Ground Network: Ground network (1,00,000+ channel partners), stronger brand equity will facilitate improved volumes and margins
- 6. Strong Balance Sheet: Ambuja continues to remain debt free with net worth of Rs $59,185^{\circ}$ Cr , cash and cash equivalents of Rs $24,338^{\circ}$ Cr and Crisil AAA (stable) / A1+ credit rating maintained.

Adani Cement business will implement its accelerated capex program through internal accruals. Business will continue to remain debt free

* including warrant money of Rs. 8,339 Cr received in April '24



ADANI CEMENT PERFORMANCE

HIGHLIGHTS

ESG

UPDATE

ABBREVIATIONS

adan Cement

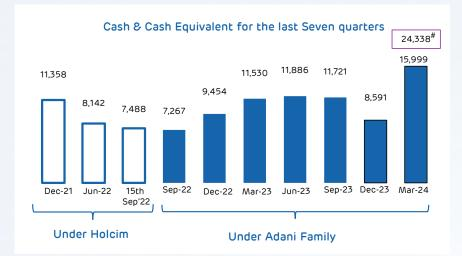
Ambuja Cement (consolidated): Cash & Cash Equivalents position

Synopsis of the movements in Cash & Cash Equivalent

OVERVIEW

Particulars	₹ Crs
Opening balance as on 1 st Apr 2023	11,530
(+) Cash flow from operating activities	5,646
(+) Cash flow from Investing activities	(7,137)
(+) Cash flow from Financing activities	5,637
Free Cash (other than lien marked)- as on 31 st Mar 2024	15,676
(+) Lien marked cash for CCI and other ongoing court	323
Total Cash & Cash Equivalents	15,999
Total Cash & Cash Equivalents (including warrant money of Rs. 8,339 Cr received in April '24)	24,338

Capex growth from existing 78.9 to 140 MTPA will be met through internal accruals and operating cash flows



Net worth increased by ₹ 12,089 Crs during FY'24 and now stands at ₹ 50.846^{*}Crs.

Company remains Debt Free

Crisil AAA (stable) / Crisil A1+ ratings maintained



* With balance share warrant money receipt this will go up to Rs 59,185 Cr

including warrant money of Rs. 8,339 Cr received in April '24 this will go up to Rs 24,338 Cr



PERFORMANCE HIGHLIGHTS

ESG UPDATE ACCOLADES &

AWARDS

ABBREVIATIONS



Adani Cement: Stakeholder value creation



- · Committed to SBTi and GCCA for being Net Zero by 2050
- Strong commitment to Sustainable Development (SD) 2030 Plan
- Major investments in Renewable Energy and WHRS
- Geoclean, EcomaxX, AFR, alternate raw materials etc to build circularity & accelerate green products
- · Focus on water positivity and circular economy



- Spend of ~Rs 300 Cr on various social development program (direct/partnership -Rs 97/203 Cr)
- Outreach in 13+ states benefiting 3.3 Mn people through community development projects
- · Focus on Agro based livelihood, Water conservation, Health & Sanitation, Women Empowerment, etc.



- Enhanced Governance In addition to the statutory committees, there are 7 additional committees/sub-committees represented by independent directors
- 1. Legal, Regulatory & Tax Committee
- 2. Corporate Responsibility Committee
- 3. Public Consumer Committee
- 4. Information Technology and Data Security Committee
- 5. Mergers and Acquisitions Committee
- 6. Commodity Price Risk Committee
- 7. Reputation Risk Committee



ADANI CEMENT PERFORMANCE HIGHLIGHTS

ESG

ACCOLADES & UPDATE AWARDS

ABBREVIATIONS



ESG Framework

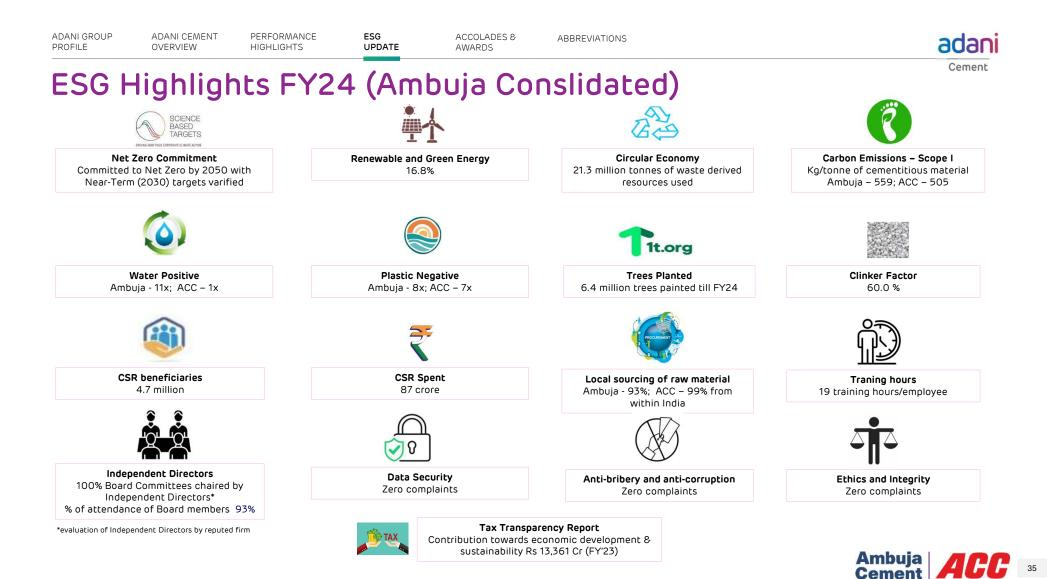
OVERVIEW

Adani Group Vision & ESG Framework

Our ESG Ambition • Net Zero • Waste to Resource • Water Positive • Biodiversity Positive • Zero Llasm	Vision To be a world class leade enrich lives and contribu building infrastructure t value creation.	ite to nations in	olicies surance		ESG	iuiding p Commi	orinciple tment
 Dero Hanni Engaged Communitie Zero Non-Compliance TCFD Sustainable GOALS Webcsd Webcsd Webcsd 	 Net Zero Waste to Resource Water Positive Biodiversity Positive Zero Harm Engaged Communitie 		FORUM	B	Dow lones. Sustainability indexes	\sim	CI CRISIL An S&P Global Company

We are aligned with above ESG Reporting Frameworks & rated by these Rating Agencies





ADANI GROUP ADANI O PROFILE OVERVI	CEMENT PERFORMANCE ESG EW HIGHLIGHTS UPDA	TE ACCOLADES & AB	BREVIATIONS	adani
ESG Rati	ngs			Cement
	RATING AGENCIES	AMBUJA	ACC	
S&P Dow Jones Indices A Division of S&P Global	DJSI(2023)	60	61	
CDP	CDP - CC	A-*	A-	
CDP	CDP - WS	В	В	
ð	Sustainalytics	25.1 Medium risk	27.6 Medium risk	
	MSCI	В	-	
CRISIL An S&P Global Company	CRISIL (Dec 2021)	52 (Adequate)	52 (Adequate)	
 Scope 2 Carbo 	projects for Solar, Wind & Wi on Emissions will reduce subs	tantially	Rs 10,000 crore	Ambuja Cement ACC

Will reach 60% Green Power share by FY'28 _

OUP ADANI CEMENT OVERVIEW

PERFORMANCE HIGHLIGHTS ESG UPDATE

ACCOLADES & ABB AWARDS

ABBREVIATIONS

adani

Cement

37

Ami

ESG Dashboard

Material topic	Amt	ouja	A	00	UN SDGs	
Climate & Energy	2030 TARGETS	STATUS FY 24 [*]	2030 TARGETS	STATUS FY 24 [*]	3 GOOD HEALTH 6 CLEAN WATER AND WELL-BEING	
(Net specific CO ₂ emissions - Kg/T, without CPP)	453	518	400	466		-
Circular Economy (Use of waste derived resources MnT/yr)	21	8.6	30	12.0	8 DECENTI VIOEK AND 8 ECONOMIC GROWTH 13 CLIMATE 13 CLIMATE 14 ACTION 7 OFFORDABLE AND 15 ACTION	
Water & Nature	10x Water positive	11x Water positive	5x Water positive	1x Water positive	Image: Stream of the stream	
People & Community (Number of beneficiaries – million)	3.5	3.27	3.5	1.4	14. LIFE BELOW WATER TO SERVICE A CONSIDER AND PRODUCTION AND PRODUCTION A	-
Ma	anagement confiden	t of achieving ESG t	argets ahead of sch	edule time	ACTO	

* Annualised



ADANI GROUP PROFILE ADANI CEMENT OVERVIEW PERFORMANCE HIGHLIGHTS ACCOLADES & AWARDS

ESG

UPDATE

ABBREVIATIONS



Corporate Social Responsibility (Ambuja Consolidated)



Government Scheme Integration



Water Conservation initiatives



Women Income Generation Initiatives

- Amount spent towards CSR obligations Rs 87 Cr
- No of beneficiaries
 - Drinking Water: 85,740 Individuals
 - Water Harvesting: 91,845 Individuals
 - Agro-Based Livelihood : 2,54,000 farmers
 - Skill Development: 8420 rural youth trained (cumulative: 73,472 rural youth trained)
 - Community Health: 5,27,233 Community Members
 - Women Empowerment: 38,987 Women in 3382 SHGs
 - Quality Education: 218 Schools, 26,177 Students
- 4,35,289 Trees planted



OVERVIEW

ADANI CEMENT PERFORMANCE

HIGHLIGHTS

ACCOLADES & AWARDS

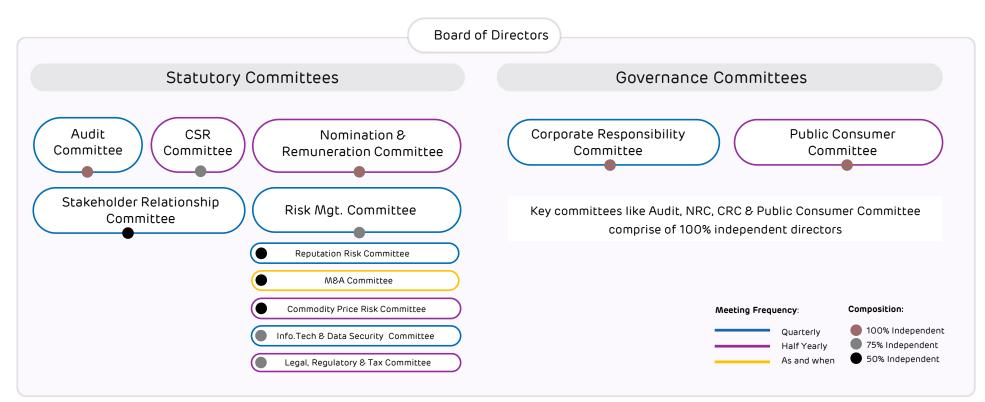
ESG

UPDATE

ABBREVIATIONS


adani Cement

Board & Committee Structure



Every year independent evaluation of Independent Directors 93 % Board attendance





ADANI GROUP PROFILE

ADANI CEMENT OVERVIEW

Ambuja Cements ranks among Top 100 Most

Valuable Companies in India by Business Today PERFORMANCE

HIGHLIGHTS

ESG ACCOLADES & UPDATE AWARDS

ABBREVIATIONS



Ambuja Cement ACC 42

Accolades & Awards

Ranks among Top 100 Most Valuable Companies in India

by Business Today

ADANI CEMENT

PERFORMANCE HIGHLIGHTS

ESG UPDATE

ACCOLADES &

AWARDS

ABBREVIATIONS



Accolades & Awards

OVERVIEW









India's Most Trusted Cement Brand 2024' by TRA Research

Ranks among Top 100 Most Valuable Companies in India by Business Today

Gold & Silver category in SKOCH Awards 2024 for excellence in ESG

> Global Sustainability Leadership Award



ADANI CEMENT PERFORMANCE

HIGHLIGHTS

ESG UPDATE ACCOLADES &

AWARDS

ABBREVIATIONS



Accolades & Awards

OVERVIEW











International Safety Award 2024 by British Safety Council for excellence in workplace safety practices

ACC Earns Five Accolades at 3rd National Sustainability Awards by QCFI

'Most Engaging Loyalty Program' & 'Loyalty Champion Award' at the Digital Customer Experience Confex 2024



Industrial Safety & Occupational Health Award by ICC & Govt of

Ambuja ACC 44



maratharen

06 Abbreviations

ESG UPDATE

ABBREVIATIONS



Abbreviations

ATGL	Adani Total Gas Ltd	MnT.	Million Tonne	CCI	Competition Commission of India
AEL	Adani Enterprises Limited	CLC	Clinker and Cement	SIL	Sanghi Industries Limited
APSEZ	Adani Ports and Special Economic Zone Limited	т	Tonne	ESG	Environmental, Social & Governance
AESL	Adani Energy Solutions Limited	L	Litre	B2C	Business to Consumer
APL	Adani Power Limited	AFR	Alternate Fuels and Raw Material	Mgmt.	Management
AGEL	Adani Green Energy Limited	WHRS	Waste Heat Recovery System	ENOC	Energy Network Operation Centre
AAHL	Adani Airport Holdings Limited	MTPA	Million Tonne Per Annum	FI	Financial Institution
ARTL	Adani Roads Transport Limited	BCT	Bulk Cement Terminal	RMX	Ready- Mix Concrete
ANIL	Adani New Industries Limited	IHB	Individual Home Builder	BCCI	Bulk Container Corporation of India
AWL	Adani Wilmar Limited	GU	Grinding Unit	IHB	Individual Home Buyer
ADL	Adani Digital Limited	NQXT	North Queensland Export Terminal	UoM	Unit of Measurement
NDTV	New Delhi Television Ltd	T&D	Transmission & Distribution	PMT	Per Metric Tonne
AIMSL	Adani Infra Mgt Services Pvt Ltd	IPP	Independent Power Producer	GPS	Global Positioning System
GMTN	Global Medium-Term Notes	PVC	Polyvinyl Chloride	KPI	Key Performance Indicators
SLB	Sustainability Linked Bonds	O&M	Operations & Maintenance	AGT	Additional Goods Tax
IG	Investment Grade	HVDC	High voltage, direct current	DWT	Dead-Weight Tonnage
LC	Letter of Credit	PSU	Public Sector Undertaking	LOI	Letter of Intent
DII	Domestic Institutional Investors	NBFC	Non-Banking Financial Company	EPC	Engineering, Procurement and Construction
SBTi	Science Based Targets initiatives	GCCA	Global Cement Concrete Association	CU	Clinkerization Unit



AWARDS

ABBREVIATIONS



Abbreviations

ML/CL	Mining Lease/ Composite Lease	MSCI	Morgan Stanley Capital International	
SD	Sustainable Development	DJSI	Dow Jones Sustainability Index	
SHG	Self Help Group	CDP-CC	CDP Climate Change	
WASH	Water, Sanitation & Hygiene	CDP-WS	CDP Water Security	
MHM	Menstrual Hygiene Management	UN SDG	United Nations Sustainable Development Goals	
CII	Confederation of Indian Industry	APEX	Publication Excellence Competition	
OPD	Out-Patient Department	IPLA	International Partnership for Expanding Waste Management Services of Local Authorities	
NRC	Nomination and Renumeration Committee	11050	University of Petroleum and Energy Studies	
CRC	Corporate Responsibility Committee	UPES		
CSR	Corporate Social Responsibility	TCFD	Task Force on Climate-related Financial Disclosures	
MW	Million Watts	ICC	Indian Chemical Council	
RPO	Renewable Power Purchase Obligation	QCFI	Quality Circle Forum Of India	
OH&S	· · ·	CTE	Consent to Establish	
	Occupational Health and Safety	WBCSD	World Business Council for Sustainable Development	
TSR	Thermal Substitution Rate	IUCN	International Union for Conservation of Nature	
SoX	Sulphur Oxide			
NoX	Nitrogen Oxide	BCFC	Bottom Discharge Wagon	
ISO	International Organization for Standardization			

PPA Purchasing Power Agreement





Disclaimer

Certain statements made in this presentation may not be based on historical information or facts and may be "forward-looking statements," including those relating to general business plans and strategy of Ambuja Cements Limited ("Ambuja"), the future outlook and growth prospects, and future developments of the business and the competitive and regulatory environment, and statements which contain words or phrases such as 'will', 'expected to', etc., or similar expressions or variations of such expressions. Actual results may differ materially from these forward-looking statements due to number of factors, including future changes or developments in their business, their competitive environment, their ability to implement their strategies and initiatives and respond to technological changes and political, economic, regulatory and social conditions in India. This presentation does not constitute a prospectus, offering circular or offering memorandum or an offer, or a solicitation of any offer, to purchase or sell, any shares and should not be considered as a recommendation that any investor should subscribe for or purchase any of Ambuja's shares. Neither this presentation nor any other documentation or information (or any part thereof) delivered or supplied under or in relation to the shares shall be deemed to constitute an offer of or an invitation by or on behalf of Ambuja.

Ambuja, as such, makes no representation or warranty, express or implied, as to, and does not accept any responsibility or liability with respect to, the fairness, accuracy, completeness or correctness of any information or opinions contained herein. The information contained in this presentation, unless otherwise specified is only current as of the date of this presentation. Ambuja assumes no responsibility to publicly amend, modify or revise any forward-looking statements, based on any subsequent development, information or events, or otherwise. Unless otherwise stated in this document, the information contained herein is based on management information and estimates. The information contained herein is subject to change without notice and past performance is not indicative of future results. Ambuja may alter, modify or otherwise change in any manner the content of this presentation, without obligation to notify any person of such revision or changes.

No person is authorized to give any information or to make any representation not contained in and not consistent with this presentation and, if given or made, such information or representation must not be relied upon as having been authorized by or on behalf of Ambuja.

This presentation does not constitute an offer or invitation to purchase or subscribe for any securities in any jurisdiction, including the United States. No part of this presentation should form the basis of or be relied upon in connection with any investment decision or any contract or commitment to purchase or subscribe for any securities. None of our securities may be offered or sold in the United States, without registration under the U.S. Securities Act of 1933, as amended, or pursuant to an exemption from registration therefrom.

For Further info please contact:

MR. DEEPAK BALWANI Head - Investor Relations deepak.balwani@adani.com

